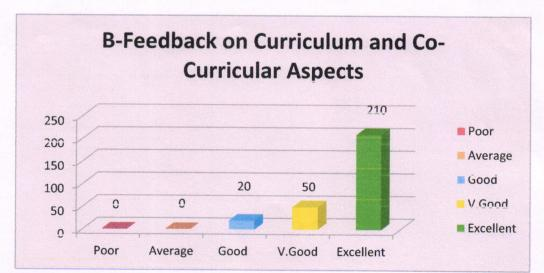


Students Feedback (Academic Year 2023-2024)

A-Feedback on Infrastructure and Learning Resources 200 Poor 150 📕 Áverage 100 185 Good V.Good 50 80 Excellent 15 Û Poor Average Good V.Good Excellent

(A) Feedback on Infrastructure & Learning Resources.

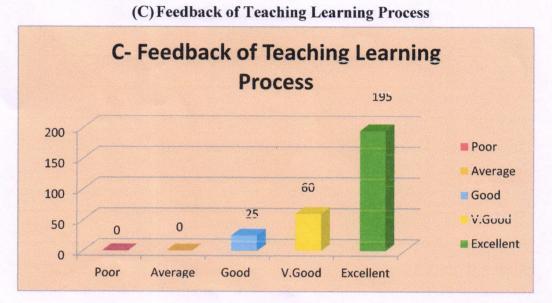
The figure shows that 185 students say that Excellent Infrastructure and learning Resources are present in the college, 80 Students say that very good Infrastructure and learning Resources are present in the college, and 15 students say that good Infrastructure and learning Resources are present in the college.



(B) Feedback on Curriculum and Co-Curricular Aspects.

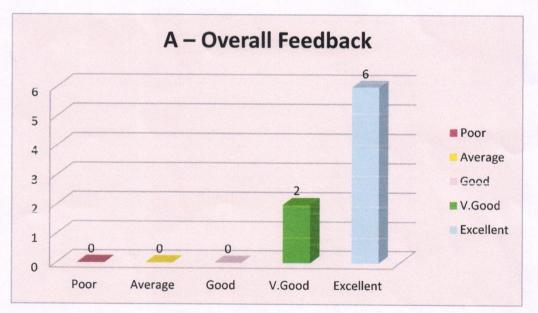
The graph shows that 210 students say that Excellent curriculum and co-curricular Aspects

are present in the college, 50 Students say that very good Curriculum and co-curricular Aspects are present in the college, and 20 students say that good Curriculum and co-curricular Aspects are present in the college.



The graph shows that 195 students say that the college has an Excellent Teaching Learning Process, 60 Students say that the college has a very good Teaching Learning Process, and 25 students say that the college has a good Teaching Learning Process.

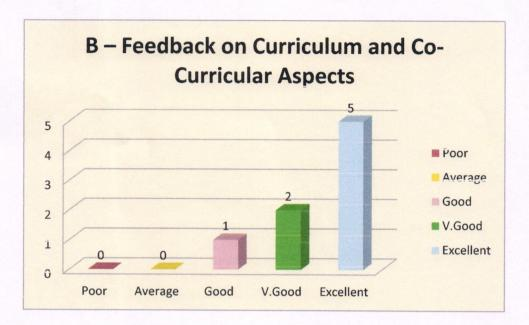
Employers feedback Academic Year 2023-2024)



(A) Overall Feedback

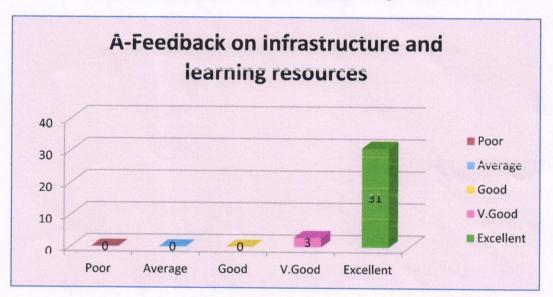
The graph shows that 6 employers Say that excellent overall feedback, 2 employers say that Very good Overall feedback.

(B) Feedback on Curriculum & Co-Curricular Aspects



The graph shows that 5 employers gave excellent overall feedback, 2 employers gave very good Overall feedback, and 1 employer gave good overall feedback.

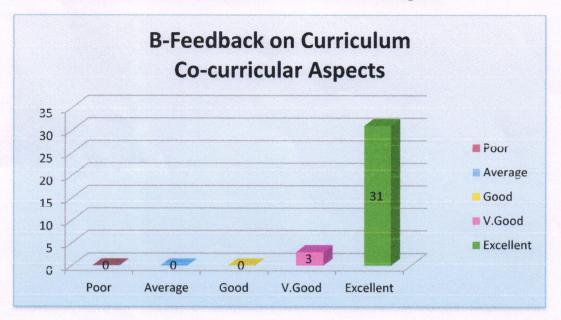
Teachers Feedback (Academic Year 2023-2024)



(A) Feedback on Infrastructure and learning resource

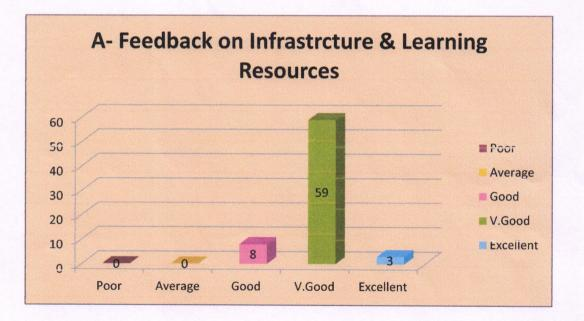
The graph shows that 31 Teachers said that Excellent Infrastructure and learning Resources were present in the college, and 3 teachers said that very good Infrastructure and learning Resources were present in the college.

(C) Feedback on Curriculum & Co- Curricular Aspects



The graph shows that 31 Teachers say that Excellent Curriculum and co-curricular Aspects are present in the college, and 3 teachers say that very good Curriculum and co-curricular Aspects are present in the college.

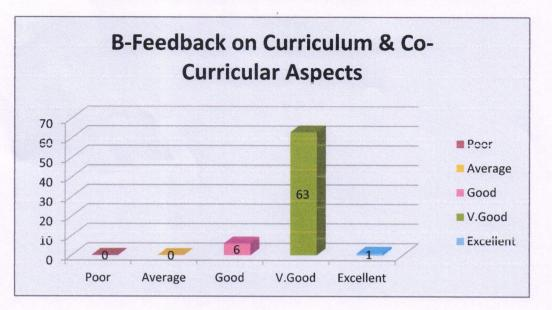
Alumni Feedback (Academic Year 2023-2024)



(A) Feedback on Infrastructure & Learning Resources

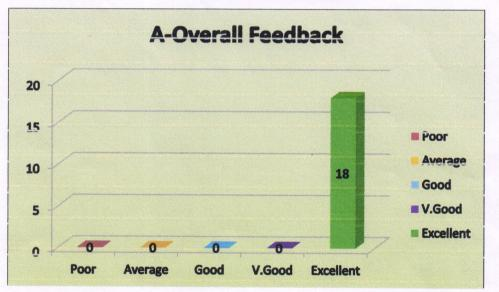
The graph shows that out of the 70 Alumni who responded, 59 Say that very good infrastructure and learning resources are present in the college, 8 say that good infrastructure and learning resources are present, and 3% say that excellent infrastructure and learning resources are present in the college .

(B) Feedback on Curriculum & Co-Curricular Aspects



The graph shows that out of the 70 Alumni who responded, 63 Said that very good Curriculum and co-curricular Aspects were present in the college, 6 said that good Curriculum and co-curricular Aspects were present, and 1 said that Curriculum and co-curricular Aspects were present in the college.

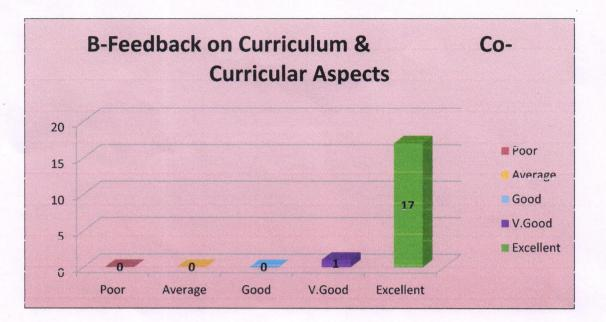
Professionals Feedback (Academic Year 2023-2024)



(A) Overall Feedback.

The graph shows that 18 Professionals, which means 100% of professionals, Say that the Overall ambience of college, Teamwork, Planning, organization, arrangements, Academic standards, Communication process, and Overall performance of students were excellent

(B) Feedback on Curriculum & Co-Curricular Aspects



The graph shows that 17 professionals say that Excellent Curriculum and co-curricular Aspects are present in the college, and 1% of professionals say that very good Excellent Curriculum and co-curricular Aspects are present in the college.



rende has

PRINCIPAL